

### HSH Strategic Framework 2018 – 2022

http://hsh.sfgov.org/framework/

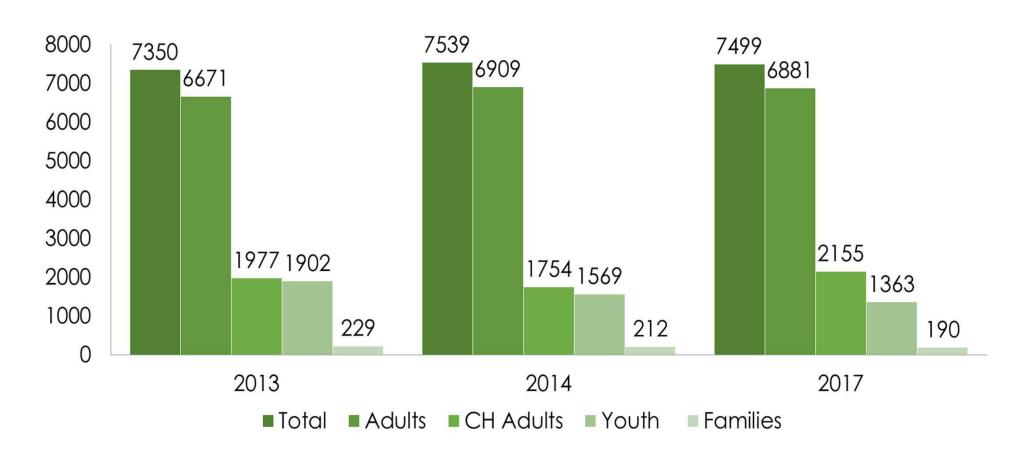
HIV Community Council Presentation November, 2017

### Causes of Homelessness

- Federal housing policies and funding cuts
- State housing policies and limited funding for homelessness
- Inequity in the US economy and public health system



### Homelessness in San Francisco



## Need for Change

### **Placements**

San Francisco has helped 25,000 people exit homelessness since 2005

### Point in Time (PIT) Counts 2015 - 2016



San Francisco Increased an average of 2.7% annually



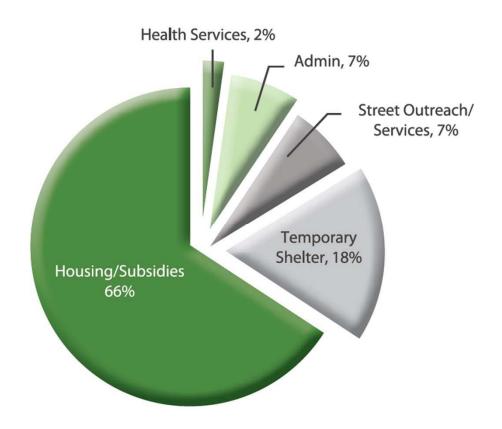
United States

Decreased an average of 2.5% annually

**Source:** Point-In-Time (PIT) Counts as reported to the Department of Housing and Urban Development via HUD Exchange **Notes:** HUD-reported PIT counts may be lower than those used by the City of San Francisco due to methodological variances

## HSH Budget to Address Homelessness

### **HSH FY17-18 Operating Budget by Use**



### HSH Resources to Address Homelessness

### **Problem Solving**

- 1,500 Eviction Prevention slots
- 800 Homeward Bound slots

#### Outreach

- ~200 chairs in Resource Centers
- HOT, ERT, and other nonprofit-led teams

### **Temporary Shelter**

- 2,367 beds/units
- Housing
- 7,403 units of housing
- 961 short and long-term subsidies

### **Housing Ladder**

• 50 Moving On Initiative subsidies

## Strategic Framework Development

- Input from Stakeholders
  - People experiencing homelessness
  - Clients
  - Staff
  - Nonprofit providers
  - Community members
- Worked with national experts and other communities
- Analyzed quantitative and qualitative data from the past ten years



## Strategic Framework Summary

The overall goal of this Framework is to achieve a significant and sustained reduction in homelessness by moving from model programs to a model system.

We will achieve this by preventing homelessness when possible, and when homelessness occurs, working to get house keys into people's hands as quickly as possible.



## Strategic Framework Goals: 2018-2022

### **Systems Change**

Design and implement coordinated systems for adults, families with children, & youth by December 2018

Implement performance accountability across all programs and systems by December 2019

Adults	Families	Youth	Street Homelessness
Reduce chronic homelessness 50% by December 2022	Ensure no families with children are unsheltered by December 2018  End family homelessness by December 2021	Complete a detailed plan to reduce youth homelessness by July 2018	Improve the City's response to street homelessness by October 2018  End large, long-term encampments by July 2019

## San Francisco has model programs...



**Direct Access to Housing** 



**Navigation Centers** 



SF Homeless Outreach Team



**Homeward Bound** 



Encampment Resolution Team



Project Homeless Connect

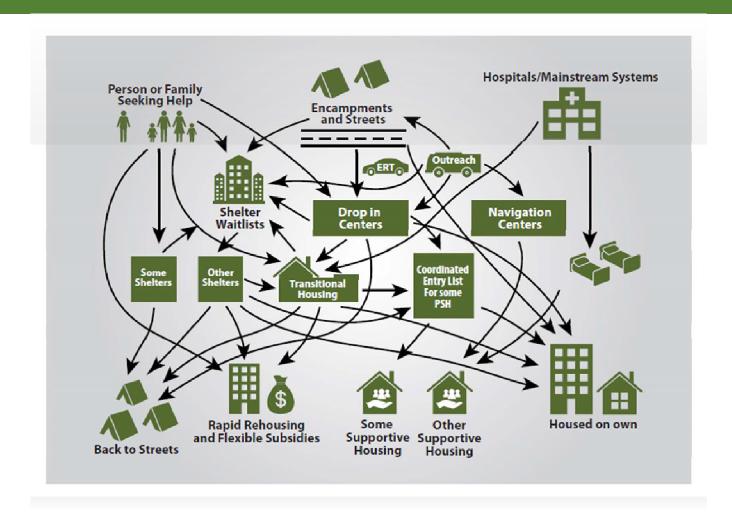


**Heading Home** 

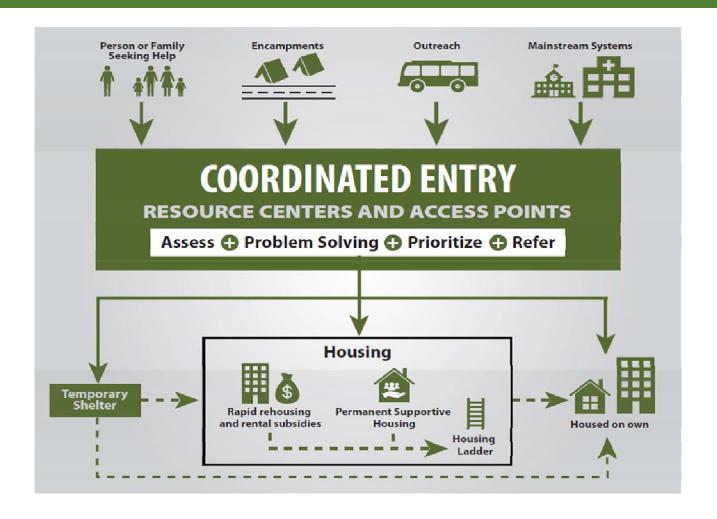


Jazzie's Place

## ...but did not have a model system



## Homelessness Response System



## Core Components of the System



Coordinated Entry



Street Outreach



**Problem Solving** 



Temporary Shelter



Housing



**Housing Ladder** 

### Strategic Goals for Street Homelessness

#### Goal:

- Improve the City's response to street homelessness by October 2018
- End large, long-term encampments by July 2019

#### How We Get There:

- Reorganize and expand the Homeless Outreach Team (HOT) and the Encampment Resolution Team
- Improve the response of the 311 and 911 call centers to concerns about street homelessness
- Develop a plan for addressing the gaps in the Temporary Shelter System
- Expand Temporary Shelter & Navigation Centers to address unmet need
- Add an additional Resource Center and expand the hours of existing Resource Centers

## Strategic Goal for Youth

### Goal:

 Complete an action plan to reduce youth homelessness December 2017

by

### Need:

 Assess the City's youth homelessness response system with community and stakeholder input

### How we get there:

- \$2.9M in HUD funding to help end youth homelessness
- Prioritize 10% of flexible adult supportive housing units for youth
- 450 youth in existing & planned housing or rapid rehousing slots
- Determine placement needs to achieve traget

## Strategic Goal for Adults

Goal: Reduce Chronic Homelessness 50% by 2022

**Need:** Assist an average of 2,750 adults to exit homelessness each year

### How can we get there:

- Provide 350 adults with Rapid Rehousing subsidies annually
- Resolve homelessness for 1,500 adults annually through Problem Solving
- Place 900 chronically homeless adults in Permanent Supportive Housing annually
- Place 700 adults in Housing Ladder programs during the next five years

## Strategic Goals for Families

Goal: End family homelessness by December 2021

**Need:** Provide housing exits for 2,750 families during the next five years

### How can we get there:

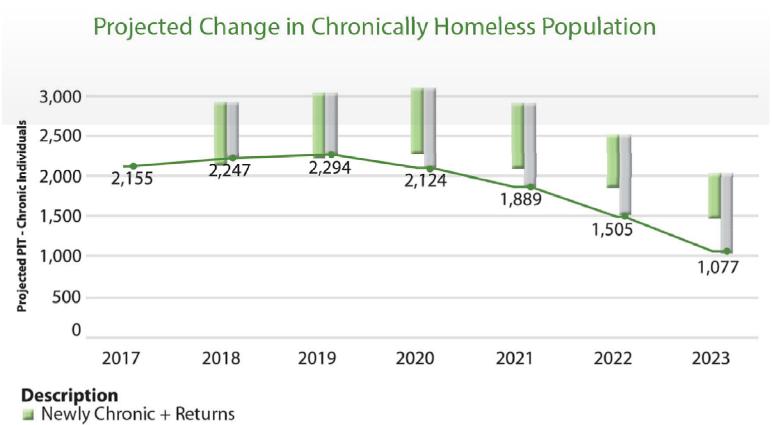
- Place 1,500 families using rapid rehousing subsidies
- Place 900 families in permanent supportive housing
- Resolve homelessness for 350 families through Problem Solving
- Place 250 families in Housing Ladder programs

### HSH's Data Model

#### **KEY LOGIC** BREAKDOWN OF INPUTS **HOMELESS** Point in Time (PIT) Count COUNT Annualization Projected Point in Time **NEWLY** (PIT) Count **HOMELESS** Annual Need Permanent Homeward Rapid Supportive Rehousing Bound Housing % Permanent % Homeward % Rapid 0 Supportive Rehousing Bound Housing LEFT SYSTEM SELF RESOLVED Unknown

NEXT YEAR'S HOMELESS COUNT

## Application of the Data Model



- Housing Placement + Prevention

## Principles for the Homelessness Response System

#### **Prevention Oriented**

Using problem solving and diversion strategies whenever possible

### **Targeting Resources**

Using standardized assessments to ensure the deepest resources go to the highest need

#### **Housing First**

Limiting barriers and reducing speed to getting people housed quickly

#### **Person Centered**

Putting people and their needs at the center of our approach

#### Stakeholder Informed

Limiting barriers and reducing speed to getting people housed as a key goal

#### **Innovative & Adaptive**

Encouraging a culture that supports trying new strategies to meet system goals

#### **Data Driven**

Using data throughout the system to inform decisions and measure progress

## Summary of Key Strategies

- Implement Coordinated Entry
- Offer Problem Solving options to everyone
- Target Housing resources to those most in need
- Provide population specific programs and services
- Develop a plan to address gaps in the system



## Work is underway

### During our first 12 months, HSH:

- Maintained ~9000 formerly homeless adults, families and youth in permanent supportive housing
- Assisted over 1,900 people with exits from homelessness
- Provided temporary shelter to ~7,000 unique individuals
- Engaged ~6,000 people on the street with outreach and case management
- Provided ~450 people in 18 large encampments with shelter and services



## ...and the work is working

### Since 2015:

- 13% reduction in youth homelessness
- 12% reduction in family homelessness
- 30% reduction in chronic Veterans homelessness
- Overall, SF's numbers have remained flat (1% decrease)
- Most cities on the West Coast have seen double digit increases

## Compassion

## Common Sense

## Courage



### Next Steps for Implementation

- The overall goal of this Framework is to achieve a significant and sustained reduction in homelessness by moving from model programs to a model system.
- This will require transformational changes in our work
- We need your experience, partnership, and guidance to reach these goals
- To learn how to get involved, contact Abigail Stewart-Kahn, Director of Strategic Initiatives, at <u>abigail.stewart-kahn@sfgov.org</u>
- And/or complete the survey to share your perspective: <a href="http://hsh.sfgov.org/research-reports/framework/">http://hsh.sfgov.org/research-reports/framework/</a>

# Thanks From Everyone at HSH

